

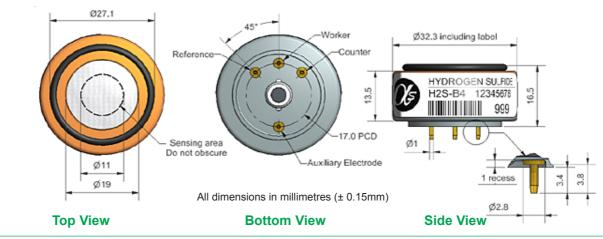


H2S-B4 Hydrogen Sulfide Sensor 4-Electrode



33 to 100

Figure 1 H2S-B4 Schematic Diagram



PERFORMANCE	Sensitivity Response time Zero current Noise* Range Linearity Overgas limit * Tested with Alpha	nA/ppm at 2ppm H ₂ S t ₉₀ (s) from zero to 2ppm H ₂ S nA in zero air at 20°C ±2 standard deviations (ppb equivalent) ppm H ₂ S limit of performance warranty ppb error at full scale, linear at zero and 40ppm H ₂ S maximum ppm for stable response to gas pulse	1450 to 2050 < 55 -250 to 100 1 100 < ±4 200
LIFETIME	Zero drift Sensitivity drift Operating life	ppb equivalent change/year in lab air % change/year in lab air, monthly test months until 50% original signal (24 month warranted)	< ±100 < 20 > 24
ENVIRONMENTAL		C (% output @ -20°C/output @ 20°C) @ 2ppm H ₂ S C (% output @ 50°C/output @ 20°C) @ 2ppm H ₂ S nA change from 20°C nA change from 20°C	77 to 90 100 to 110 50 to 60 -120 to -160
CROSS SENSITIVITY	Cl ₂ sensitivity % NO sensitivity % SO ₂ sensitivity % CO sensitivity % H ₂ sensitivity % C ₂ H ₄ sensitivity % NH ₃ sensitivity %	6 measured gas @ 5ppm NO ₂ 6 measured gas @ 5ppm Cl ₂ 6 measured gas @ 5ppm NO 6 measured gas @ 5ppm SO ₂ 6 measured gas @ 5ppm CO 6 measured gas @ 100ppm H ₂ 6 measured gas @ 100ppm C ₂ H ₄ 6 measured gas @ 20ppm NH ₃ 6 measured gas @ 5% CO ₂	< -10 < -12 < 12 < 20 < 3 < 0.5 < 0.1 < 0.1
KEY SPECIFICATIONS	Temperature rang Pressure range Humidity range Storage period	e°C kPa % rh months @ 3 to 20°C (stored in sealed pot)	-30 to 50 80 to 120 15 to 90 6



Load resistor

Weight

At the end of the product's life, do not dispose of any electronic sensor, component or instrument in the domestic waste, but contact the instrument manufacturer, Alphasense or its distributor for disposal instructions.

NOTE: all sensors are tested at ambient environmental conditions, with 47 ohm load resistor, unless otherwise stated. As applications of use are outside our control, the information provided is given without legal responsibility. Customers should test under their own conditions, to ensure that the sensors are suitable for their own requirements.

 Ω (ISB circuit is recommended)





H2S-B4 Performance Data

Figure 2 Sensitivity Temperature Dependence

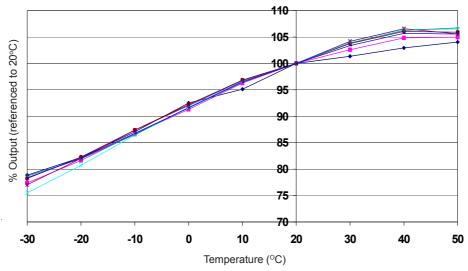


Figure 2 shows the temperature dependence of sensitivity at 2ppm H₂S.

This data is taken from a typical batch of sensors.

Figure 3 Zero Temperature Dependence

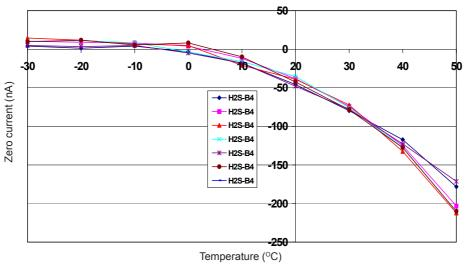


Figure 3 shows the variation in zero output of the working electrode caused by changes in temperature, expressed as nA.

This data is taken from a typical batch of sensors.

Contact Alphasense for futher information on zero current correction.

Figure 4 Linearity to 200 ppb H₂S

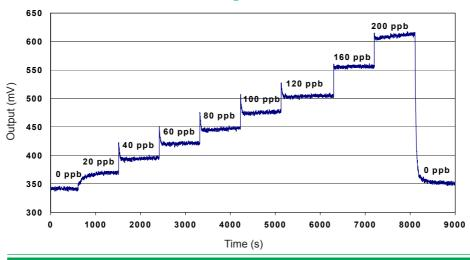


Figure 4 shows response to $200ppb H_{\circ}S$.

Use of Alphasense ISB circuit reduces noise to 1ppb, with the opportunity of digital smooting to reduce noise even further

For further information on the performance of this sensor, on other sensors in the range or any other subject, please contact Alphasense Ltd. For Application Notes visit "www.alphasense.com".

In the interest of continued product improvement, we reserve the right to change design features and specifications without prior notification. The data contained in this document is for guidance only. Alphasense Ltd accepts no liability for any consequential losses, injury or damage resulting from the use of this document or the information contained within. (@ALPHASENSE LTD) Doc. Ref. H2SB4/DEC15