

pecificatior

echnica

# **NO2-B1 Nitrogen Dioxide Sensor**



## Figure 1 NO2-B1 Schematic Diagram

PATENTED



	Response time Zero current Resolution Range Linearity Overgas limit	$t_{90}$ (s) from zero to 10ppm NO <sub>2</sub> (33 $\Omega$ load resistor) ppm equivalent in zero air RMS noise (ppm equivalent) (33 $\Omega$ Load Resistor) ppm NO <sub>2</sub> limit of performance warranty ppm error at full scale, linear at zero and 10ppm NO <sub>2</sub> maximum ppm for stable response to gas pulse	< 60 < ± 0.2 < 0.02 20 < ± 0.2 100
LIFETIME	Zero drift Sensitivity drift Operating life	ppm equivalent change/year in lab air % change/year in lab air, monthly test months until 80% original signal (24 month warranted)	< 0.03 < -20 to -40 > 24
ENVIRONMEN	TAL		
	Sensitivity @ -20°	C % (output @ -20°C/output @ 20°C) @ 5ppm NO <sub>2</sub>	75 to 95
	Sensitivity @ 50°C	% (output @ 50°C/output @ 20°C) @ 5ppm NO <sub>2</sub>	100 to 112
	Zero @ -20°C	ppm equivalent change from 20°C	< ± 0.1
	Zero @ 50°C	ppm equivalent change from 20°C	< 0 to -0.5
CROSS	H <sub>2</sub> S sensitivity	% measured gas @ 20ppm H <sub>2</sub> S	< -100

CROSS	H <sub>2</sub> S sen	sitivity %m	easured gas @ 20	Jppm	H <sub>2</sub> S	< -100
SENSITIVITY	NÕ sen	sitivity % m	easured gas @ 50	Dppm	NŌ	< 0.5
	Cl <sub>2</sub> sens	sitivity % m	easured gas @ 10	Dppm	Cl <sub>2</sub>	< 100
	SÕ, sen	sitivity % m	easured gas @ 20	Dppm	SŌ,	< -2
	CO sen	sitivity % m	easured gas @ 40	00ppm	CO	< 0.1
	H <sub>2</sub> sens	sitivity % m	easured gas @ 40	00ppm	Η,	< 0.1
	$C_2H_4$ sense	sitivity % m	easured gas @ 40	00ppm	$C_2H_4$	< 0.1
	NH <sub>3</sub> sen	sitivity % m	easured gas @ 20	Dppm	NH <sub>3</sub>	< 0.1
	CO <sub>2</sub> sen	sitivity % m	easured gas @ 5%	% (Vol)	CO <sub>2</sub>	0

### **KEY SPECIFICATIONS**

FICATIONS		
Temperature range	°C	-20 to 50
Pressure range	kPa	80 to 120
Humidity range	% rh continuous (see note below)	15 to 90
Storage period	months @ 3 to 20°C (stored in sealed pot)	6
Load resistor	$\Omega$ (for optimum performance)	33
Weight	g	< 13

Note: Above 85% rh and 40°C a maximum continuous exposure period of 10 days is warranted. Where such exposure occurs the sensor will recover normal electrolyte volumes when allowed to rest at lower % rh and temperature levels for several days.



At the end of the product's life, do not dispose of any electronic sensor, component or instrument in the domestic waste, but contact the instrument manufacturer, Alphasense or its distributor for disposal instructions.

**NOTE:** all sensors are tested at ambient environmental conditions, with 10 ohm load resistor, unless otherwise stated. As applications of use are outside our control, the information provided is given without legal responsibility. Customers should test under their own conditions, to ensure that the sensors are suitable for their own requirements.

Alphasense Ltd, Sensor Technology House, 300 Avenue West, Skyline 120, Great Notley. CM77 7AA. UK Telephone: +44 (0) 1376 556 700 Fax: +44 (0) 1376 335 899 E-mail: sensors@alphasense.com Website: www.alphasense.com



## **NO2-B1 Performance Data**

### Figure 2 Sensitivity Temperature Dependence

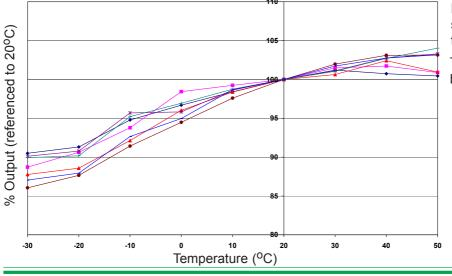


Figure 2 shows the variation in sensitivity caused by changes in temperature.

This data is taken from a typical batch of sensors.

#### Figure 3 Zero Temperature Dependence

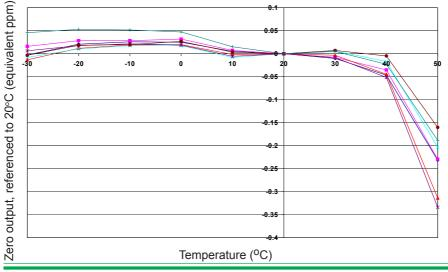


Figure 3 shows the variation in zero output caused by changes in temperature, expressed as ppm gas equivalent, referenced to zero at 20°C.

This data is taken from a typical batch of sensors.



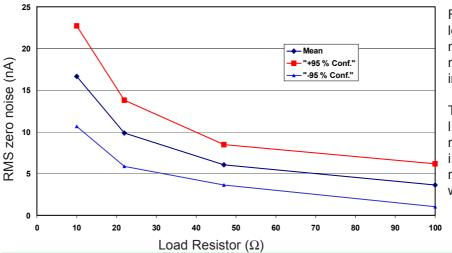


Figure 3 shows the effect of the load resistor on the RMS zero noise for the NO2-B1 sensor. The mean and  $\pm 95\%$  confidence intervals are shown.

The  $t_{90}$  response time increases linearly with increasing load resistor value. If a fast response is required then a 10  $\Omega$  load resistor should be employed; this will give a fast response.

For further information on the performance of this sensor, on other sensors in the range or any other subject, please contact Alphasense Ltd. For Application Notes visit "www.alphasense.com".

In the interest of continued product improvement, we reserve the right to change design features and specifications without prior notification. The data contained in this document is for guidance only. Alphasense Ltd accepts no liability for any consequential losses, injury or damage resulting from the use of this document or the information contained within. (©ALPHASENSE LTD.) Doc. Ref. NO2B1/JUN15