

Specification

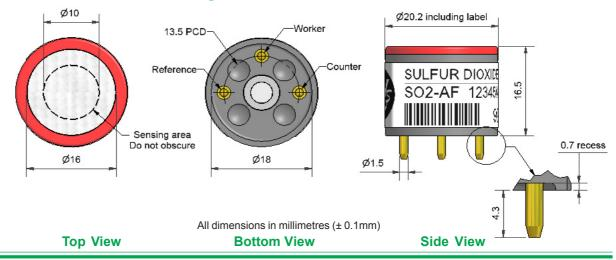
**Technical** 

# **SO2-AF Sulfur Dioxide Sensor**



#### Figure 1 SO2-AF Schematic Diagram

**PATENTED** 



PERFORMANCE	Sensitivity Response time Zero current Resolution Range Linearity Overgas limit	nA/ppm in 10ppm SO <sub>2</sub> t <sub>90</sub> (s) from zero to 10ppm SO <sub>2</sub> ppm equivalent in zero air RMS noise (ppm equivalent) ppm limit of performance warranty ppm error at full scale, linear at zero and 10ppm maximum ppm for stable response to gas pulse	300 to 550 < 35 < ± 0.6 < 0.1 50 < ± 0.3 75
LIFETIME	Zero drift Sensitivity drift Operating life	ppm equivalent change/year in lab air % change/year in lab air, monthly test months until 80% original signal (24 month warranted)	<0.1 < 4 > 24
ENVIRONMENTAL	Sensitivity @ -20°C Sensitivity @ 50°C Zero @ -20°C Zero @ 50°C	% (output @ -20°C/output @ 20°C) @ 10ppm % (output @ 50°C/output @ 20°C) @ 10ppm ppm equivalent change from 20°C ppm equivalent change from 20°C	70 to 90 90 to 102 < ± 0.8 < ± 3
CROSS SENSITIVITY	Filter capacity $H_2S$ sensitivity $NO_2$ sensitivity $CI_2$ sensitivity $NO$ sensitivity	ppm·hrs	1000 < 3 <-130 <-60 < ± 2 < 1.6 < 0.3 < 40 < 0.1
KEY SPECIFICATIONS	Temperature range Pressure range Humidity range Storage period Load Resistor Weight	$^{\circ}\text{C}$ kPa $^{\circ}\text{rh}$ continuous months @ 3 to 20 $^{\circ}\text{C}$ (stored in sealed pot) $^{\circ}$ (recommended) g	-30 to 50 80 to 120 15 to 90 6 10 to 47 < 6



At the end of the product's life, do not dispose of any electronic sensor, component or instrument in the domestic waste, but contact the instrument manufacturer, Alphasense or its distributor for disposal instructions.

**NOTE:** all sensors are tested at ambient environmental conditions, with 10 ohm load resistor, unless otherwise stated. As applications of use are outside our control, the information provided is given without legal responsibility. Customers should test under their own conditions, to ensure that the sensors are suitable for their own requirements.

Alphasense Ltd, Sensor Technology House, 300 Avenue West, Skyline 120, Great Notley. CM77 7AA. UK
Telephone: +44 (0) 1376 556 700 Fax: +44 (0) 1376 335 899 E-mail: sensors@alphasense.com Website: www.alphasense.com



oecification

**Technica** 

## **SO2-AF Performance Data**

## Figure 2 Sensitivity Temperature Dependence

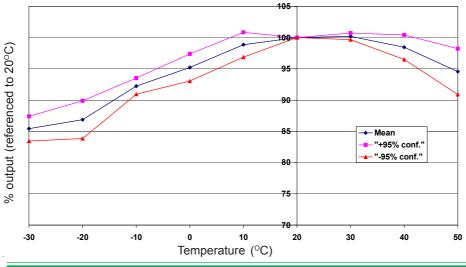


Figure 2 shows the variation in sensitivity caused by changes in temperature.

This data is taken from a typical batch of sensors. The mean and 95% confidence intervals are shown.

#### **Figure 3 Zero Temperature Dependence**

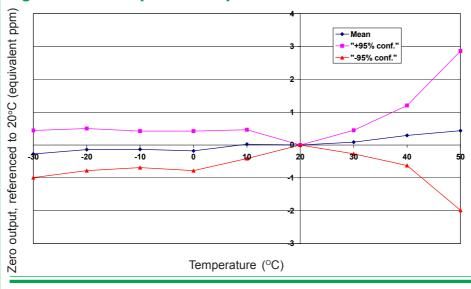
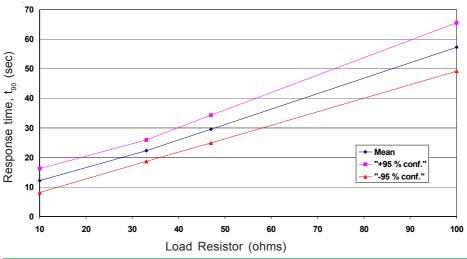


Figure 3 shows the variation in zero output caused by changes in temperature, expressed as ppm gas equivalent, referenced to zero at 20°C.

This data is taken from a typical batch of sensors.

### Figure 4 Response Time vs. Load Resistor



As with all Alphasense toxic gas sensors, increasing the load resistor slows the response time, but also reduces noise for better resolution.

For further information on the performance of this sensor, on other sensors in the range or any other subject, please contact Alphasense Ltd. For application notes visit "www.alphasense.com".

In the interest of continued product improvement, we reserve the right to change design features and specifications without prior notification. The data contained in this document is for guidance only. Alphasense Ltd accepts no liability for any consequential losses, injury or damage resulting from the use of this document or the information contained within (@ALPHASENSE LTD) Doc. Ref.SO2AF/SEPT15