

ecificatio

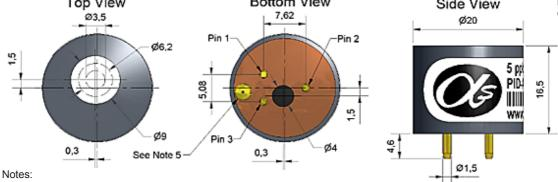
chrica

PID-AH Photo Ionisation Detector



Figure 1 PID-AH Schematic Diagram

US patent 7,821,270 Bottom View Top View Side View EU patent 1474681 Other patents 7,62 Ø3,5 Ø20 Pin 1 Pin 2



- 1. Do not obstruct Ø3.5 sensing area
- 2. Seal between Ø6.2 and Ø9.0
- 3. Pin out details:
 - Pin 1: + V supply (See note 5)
 - Pin 2: Signal output Pin 3: 0V supply
- 4. All dimensions ±0.1mm unless otherwise stated
- 5. Input voltage selector hole:
- (if different to atmosphere) a) When filled with solder the onboard regulator is disabled. A regulated supply of 3.0 - 3.6V (typically 3.3V) is then required.
 - b) When not filled with solder the onboard regulator is enabled.
 - A regulated or unregulated supply between 3.6 10 V is then required for IS applications, or up to 18 V for non-IS applications.

Nomally shipped with regulator enabled.

PERFORMANCE

Target gases VOCs with ionisation potentials < 10.6 eV Minimum detection level (ppb isobutylene) Linear range 50 (ppm isobutylene) (3% deviation) 50 Overrange (ppm isobutylene) Sensitivity (mV / ppm Isobutylene) > 20 (linear range) Full stabilisation time (minutes to 20 ppb) 20 Warm up time time to full operation (seconds) 5 Offset voltage (mV variable between detectors) 52 to 70 Response time (t_{00}) (seconds) diffusion mode < 3

ELECTRICAL

Power consumption 110 mW (typical) at 3.3 V, 300 mW transient for 200 msec on switch-on 3.0 to 3.6 VDC Ideally regulated ±0.01V (onboard regulator disabled) Supply voltage

3.6 to 10 VDC (onboard regulator enabled)

(maximum 10V for IS approval, maximum 18 V for non-IS)

Output signal Offset voltage (minimum 50 mV) to Vmax

(Vmax = Vsupply -0.1 V when regulator is enabled)

ENVIRONMENTAL

Temperature range -40°C to +55°C (Intrinsically Safe); -40°C to +65°C (non-IS)

0°C to 40°C 90% to 100% of signal at 20°C Temperature dependence

-20°C 140% of signal at 20°C

0 to 95% Relative humidity range Non-condensing Humidity sensitivity During operations: 0% to 75% rh transient near zero

KEY SPECIFICATIONS

Operating life 5 years (excluding replaceable lamp and electrode stack)

IS Approval IECEx Ex ia IIC T4; ATEX Ex ia II 1G -40°C < Ta < +55°C (< 10VDC supply)

Onboard filter To remove liquids and particulates

Lamp User replaceable Electrode stack User replaceable Error state signal Lamp out: 35 mV

Alphasense™ CH-A3 or City Technology™ 4P Package type

Weight < 8q Position sensitivity None

Warranty period Electronics and housing: 24 months

Lamp and electrode stack are user replaceable. 10.6eV lamp: 5,000 lit hours

NOTE: all sensors are tested at ambient environmental conditions, unless otherwise stated. As applications of use are outside our control, the information provided is given without legal responsibility. Customers should test under their own conditions, to ensure that the sensors are suitable for their own requirements.

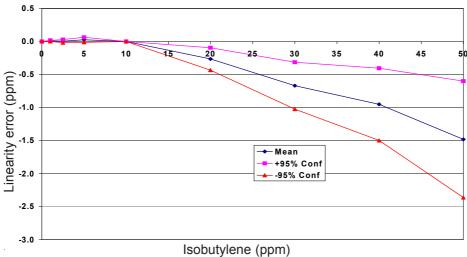


pecification

Technical

PID-AH Performance Data

Figure 2 Linearity to Isobutylene



Reduced sensitivity at higher concentrations is a chemical/physical effect and can be corrected in software for a specific VOC.

Non-linearity correction depends on the VOC being measured.

Figure 3 Selecting the right lamp

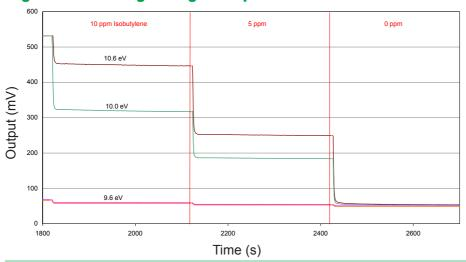


Figure 3 compares the output to 5 and 10ppm Isobutylene for 9.6 eV, 10.0 eV and 10.6 eV lamps.

9.6eV lamps are slightly more selective for BTEX detection, but 10.0 eV lamps give better sensitivity.

PID Replaceable Parts/Consumables List

PART	PART NUMBER
Lamp 10.6 eV	PID-LP 10.6
Lamp 10.0 eV	PID-LP 10.0
Lamp 9.6 eV	PID-LP 9.6
Electrode Stack	PID-EH
Cleaning Kit	PID-CK
Stack Removal Tool	PID-RT
Lamp Spring	PID-SP



At the end of the product's life, do not dispose of any electronic sensor, component or instrument in the domestic waste, but contact the instrument manufacturer, Alphasense or its distributor for disposal instructions.

For further information on the performance of this sensor, on other sensors in the range or any other subject, please contact Alphasense Ltd. For Application Notes visit "www.alphasense.com".